





#### **Working together** to improve your care GP COMMUNITY HEALTH NHS **ADULT'S & CHILDREN'S** MENTAL HEALTH HOSPICES PRACTICES CARE SERVICES HOSPITALS SOCIAL CARE SERVICES SERVICES

# Who's involved?





https://leedscarerecord.leedsth.nhs.uk

# Login directly from a browser (HSCN access required) By logging on to PPM+ I hereby declare that I will adhere to the Terms and Conditions of its use.

Change organisations dropdown to your correct branch.

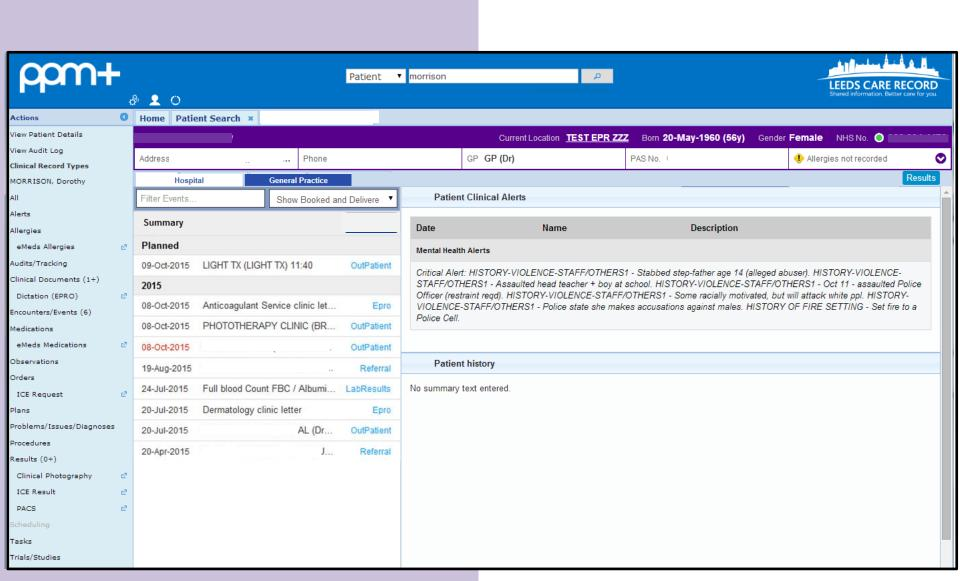
Data imported from other clinical systems such as radiology, pathology and prescribing systems are used at the discretion of the user. Please be aware that ppm+ should not yet be considered a full electronic patient record and can only therefore be treated as an electronic guide. ppm+ users are bound by the Trust policies for the use of information.

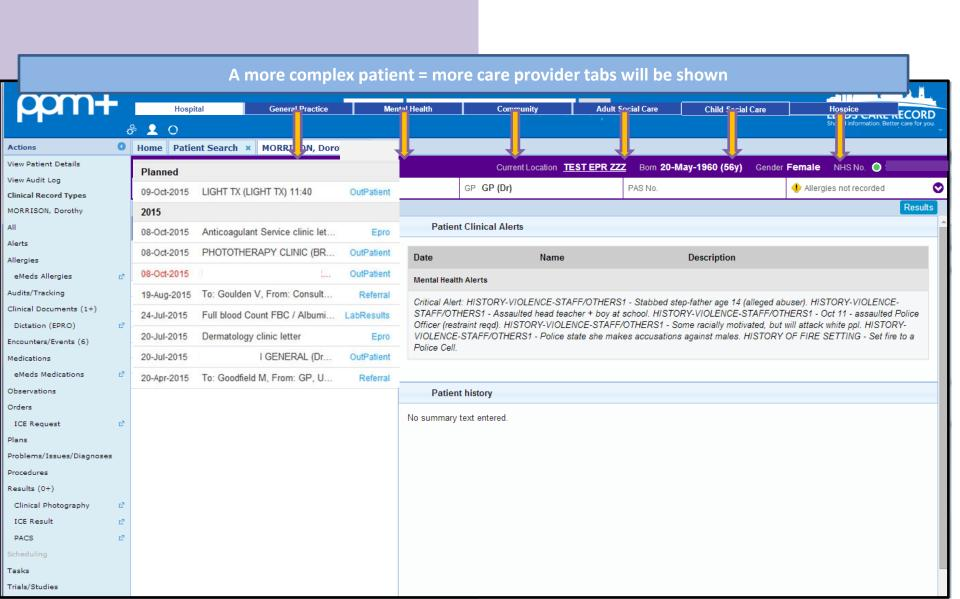
#### Help Using the Service

This EPR is available to authorised users only. If you are having problems logging in or using the service, please contact the IT Service Desk on the following number. Tel: 0113 392 6655 (Mon-Fri 8am-6pm)

#### Suggestions for EPR improvement

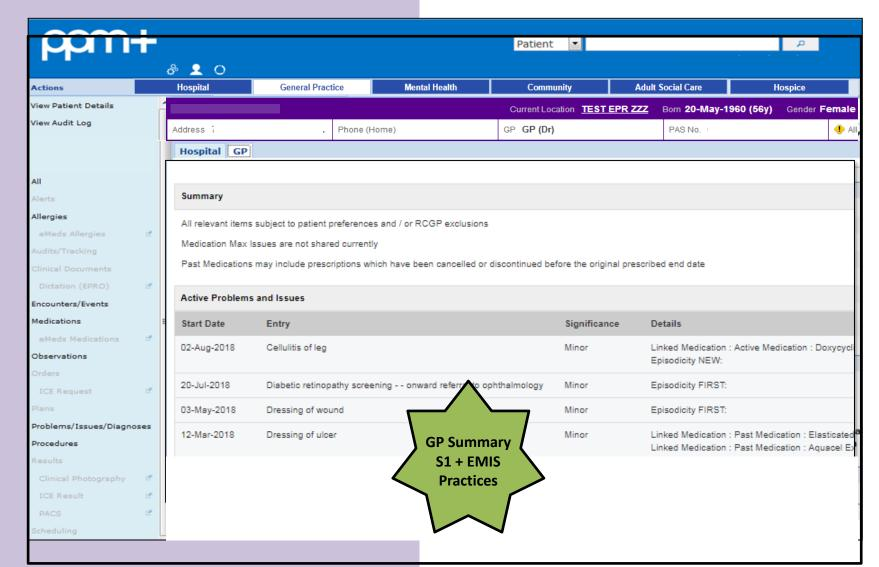
If you have any development ideas or comments on your experience of using the EPR, please send your comments via the feedback facility within the EPR. We do appreciate your help.





#### **General Practice Tab**

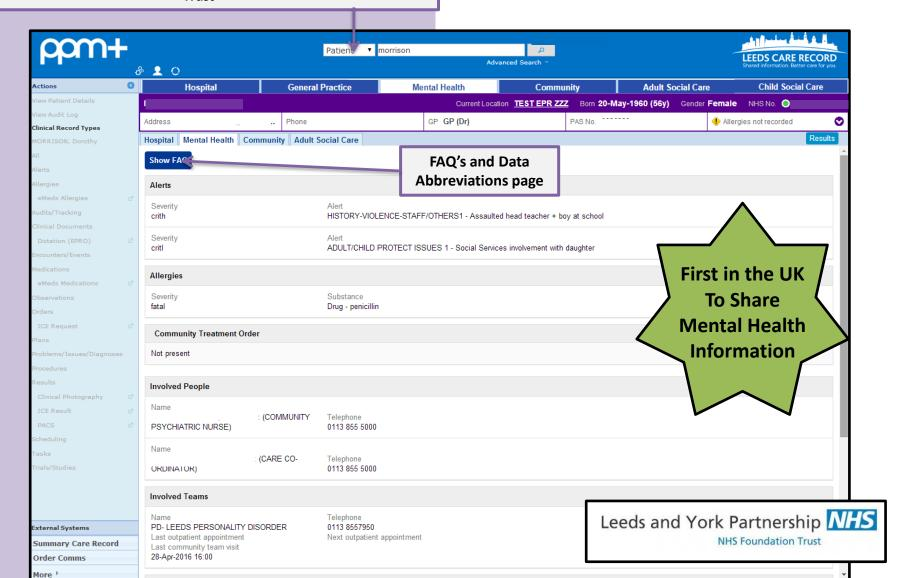




#### **Mental Health Tab**

Mental Health tab – indicates patient has a live referral, or one which has been closed within the last 12 months to The Leeds & York Partnership NHS

Trust

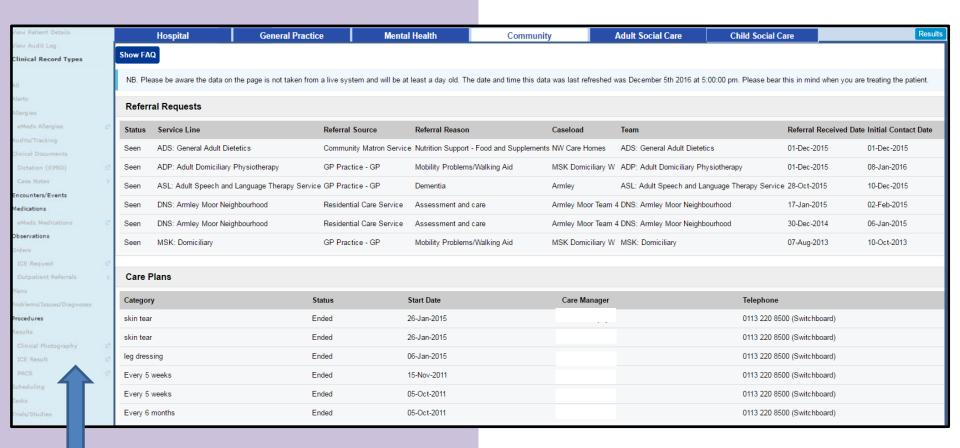


#### **Community Tab**



#### Does your patient have a Community Referral?

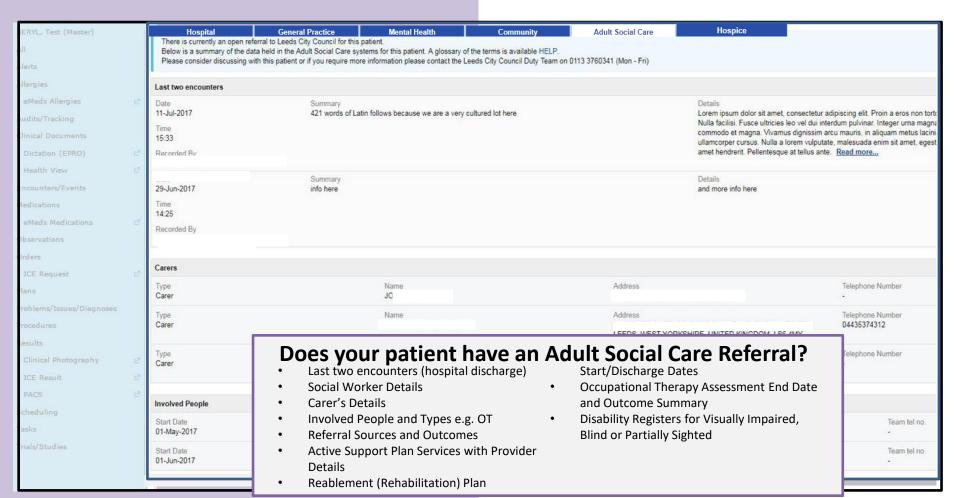
- Active Referrals
- Waiting Lists
- Care Plans
- Contact Information incl. Involved Care Workers
- Encounters / Events
- Paediatric Letters



Use the **left hand navigation menu** to view further details. Items greyed out are not currently available to view.

#### **Adult Social Care Tab**



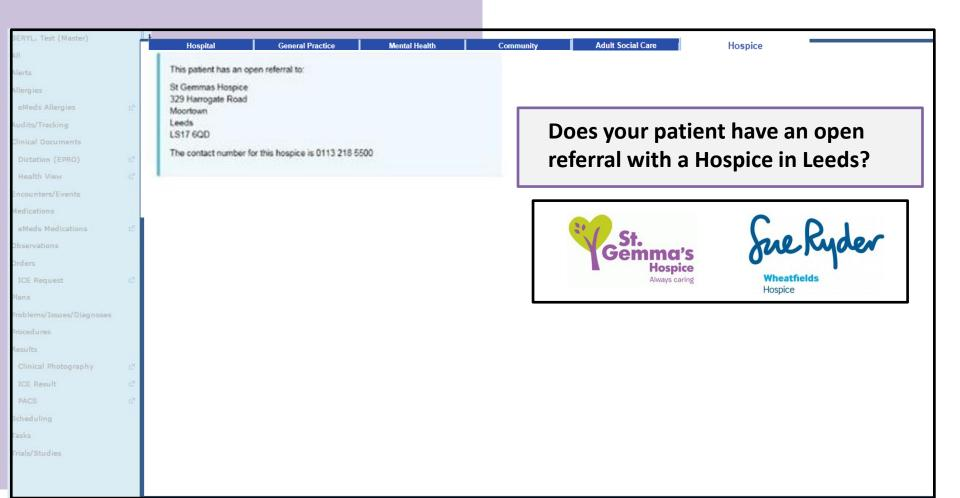


#### Children's Social Care Tab



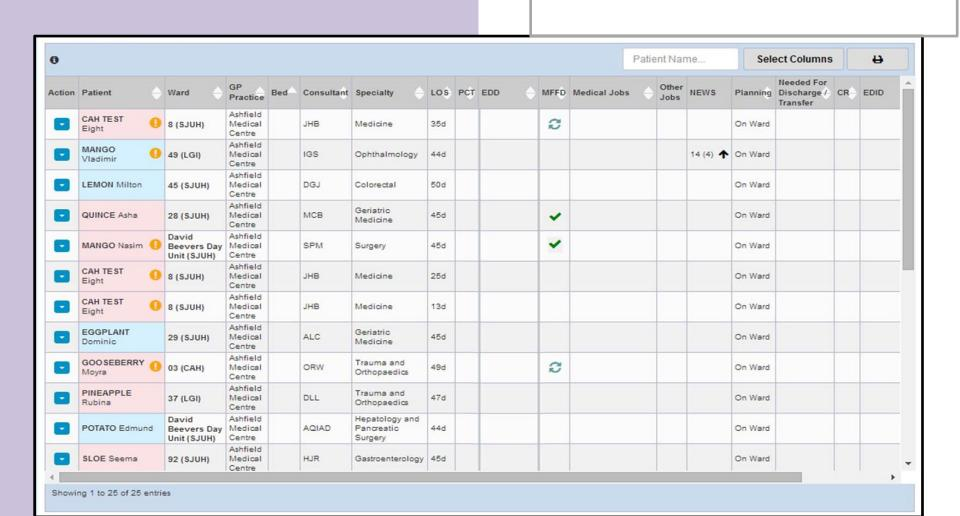
st (Master)	Hospital	General Pract	tice Mental Health	Community	Children's Social Care		
	Current/Latest Refer	ral Details					
	Referral Date Service User Group			Service User Sub-group			
ergies to							
ding							
uments	Involved Social Work	er Details					
(EPRO) e <sup>v</sup>			70.50	7.07			B. 185
w c <sup>a</sup>	Involved Social Worker sta	art date	Worker forename	Worker surname	Worker's team name	Worker's contact	detail
/Events							
dications t <sup>a</sup>	Child in Need Plan de	etails					
s	Child in Need Plan status		Start Date of Child in Need Plan		End Date of Child in Need Plan		
	Completed		16-Oct-2018		23-Oct-2018		
st 🗗							
	Looked After Child P	lan Details					
sues/Diagnoses							
	Looked After Child Plan status		Start Date of Period of Care		End Date of	End Date of Period of Care	
Market designation of the second	Completed		01-Mar-2018		29-Mar-2018	29-Mar-2018	
notography (2)							
t Ø	Child Demographics						
150		Date of					Addre
	Forename Surname	Birth	Preferred communication		NH	S No. Address	Туре
es:							
<del>100.</del>	ZZZZZ TEST LCR		Requires specific information format Req recording device	uires healthcare information re	ecording on personal audio		Home

#### **Hospice Tab**





#### **Virtual Ward View**





This diagram represents the various datasets that are currently shared by participating organisations through the Leeds Care Record platform.

#### PPM+

Hospital

- Demographic and contact details
- · Next of kin details
- Medications
- Allergies
- Diagnoses
- Known problems / issues
- Procedures
- Test results
- Clinical documents
- Medical observations including PACS images
- Care plans
- · Appointments/Encounters/Events
- Involved people and teams
- Trials/studies
- Alerts and notifications
- Annotations
- A&E Assessments
- Patient ward location if admitted

#### **Leeds Teaching Hospitals NHS Trust**

<u>Guide only dated 2018</u>. Information shared via the Leeds Care Record changes overtime. Role Based Access Controls are embedded into his system so some staff may not see all available datasets.

#### SystmOne EMIS

- Get summary
- Get medications
- Get allergies
- Get problems & diagnosis
- Get encounters

#### Get GP details

- Get telephone details
- Get patient details

General Practice

#### **General Practice**

### CARE DIRECTOR

- Get alerts present
- Get allergies
- Get community treatment order present
- Get contact details
- Get letters

- Get ward admission
- Get discharge statement
- Get care plan presence

Mental Health

Leeds & York Partnership NHS Foundation Trust

CIS

- Get carer details
- Get involved people
- Get latest referral to ASC
- Get support plan presence
- Get occupational therapy
- Get disability register
- Get 2 encounters to support hospital discharge

Adult Social Care

#### **Leeds City Council**

#### RIO Care Notes SystmOne

- Get medications
- Get observationsGet vaccinations
- Get previous appointments
- Get presence of care plan
- Get referral requests
- Get paediatric letters

Community

**Leeds Community Healthcare NHS Trust** 

#### MOSAIC

- Get current/latest referral details
- Get involved social worker details
- Get child in need plan details
- Get looked after child plan details
- Get child demographics

Child Social Care

**Leeds City Council** 

SystmOne

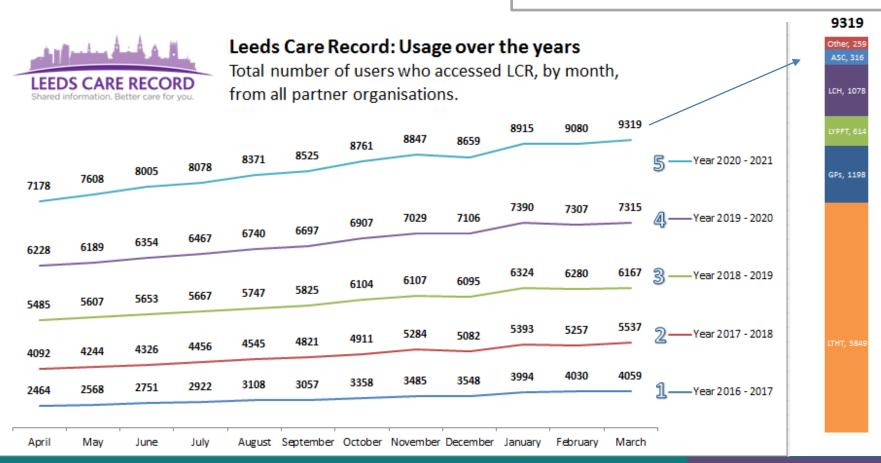
Get hospice contact details

Hospice

Wheatfields Hospice & St Gemmas Hospice

## Usage (Over the years)

Between April 2016 and March 2021 there has been a **461% increase in LCR users** 





### LCR Hits by Tab February 2021\*

(\*Excl Mid Yorks and LHCRE)

**Total number of tab clicks: 239,427 (February 2021)** 

